





STYLE, QUALITY









AND INNOVATION









HARDWARE



WE OFFER EXPERT DESIGN ASSISTANCE WITH EVERY SHOWER DOOR TO HELP GUIDE YOU THROUGH THE DESIGN PROCESS. IMAGINE THE VISION OF ALL THAT A SHOWER ENCLOSURE CAN BE. DUBUQUE CLASS COMPANY CAN MAKE YOUR VISION BECOME A REALITY.

HINGES



Cat. No. GEN037



Cat. No. V1E037 Vienna Wall Mount




Cat. No. PPH01 Prima Mount



HINGE: Cat. No. V1E180 Vienna 180 Glass to Glass


CLAMPS



CLAMP: Cat. No. SCU4



CLAMP: Cat. No. SCU4



CLAMP: Cat. No. GCB180 180° Glass Clamp Fron



CLAMP: Cat. No. GE90S Geneva Wall Mount Bracket

KNOBS



Cat. No. 19MK Mini Bulb Single Sided



Cat. No. SDK400 Traditional Style Crystal Cylinder Style



KNOB: Cat. No. SDK112



HANDLE: Cat. No. V1C6x6 Victorian Style



HANDLE: Cat. No. BM8x8 Tubular



HANDLE: Cat. No. RM8x8 Flat Outside/Round Inside

TOWEL BARS



TOWEL BAR: Cat. No. BMNW6x12 6" Handle / 12" Bar




TOWEL BAR: Cat. No. SQ8x18 8" Handle / 18" Bar


THRESHOLD



THRESHOLD Cat. No. SDT980

HEADER







801 CEDAR CROSS RD. | DUBUQUE, IA | 563.582.5475 | WWW.DBQCLASS.COM